**FACTSHEET** 

Marketing Communication

31/05/2024

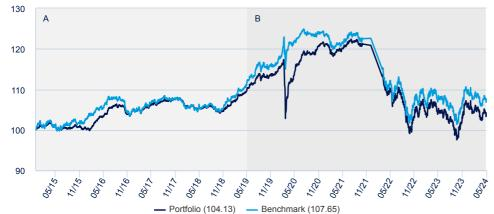
BOND

# Objective and Investment Policy

The Sub-Fund is a financial product that promotes ESG characteristics pursuant to Article 8 of the Disclosure Regulation. Seeks to increase the value of your investment and to provide income over the recommended holding period. The Sub-Fund invests mainly in a broad range of U.S. dollar denominated investment grade bonds. The Sub-Fund may also invest up to 25% of its assets in convertible securities, up to 20% in below-investment grade bonds and up to 10% in equities. The Sub-Fund makes use of derivatives to reduce various risks, for efficient portfolio management and as a way to gain exposure (long or short) to various assets, markets or other investment opportunities (including derivatives which focus on credit and interest rates). **Benchmark**: The Sub-Fund is actively managed by reference to and seeks to outperform the Bloomberg Barclays US Aggregate Index over the recommended holding period. The Sub-Fund is mainly exposed to the issuers of the Benchmark, however, the management of the Sub-Fund is discretionary, and will be exposed to issuers not included in the benchmark. The Sub-Fund monitors risk exposure in relation to the Benchmark however the extent of deviation from the benchmark is expected to be significant. Further, the Sub-Fund has designated the Benchmark as a reference benchmark for the purpose of the Disclosure Regulation. The Benchmark is a broad market index, which does not assess or include its constituents according to environment characteristics and therefore is not aligned with the environmental characteristics promoted by the Sub-Fund. **Management Process:** The Sub-Fund integrates Sustainability Factors in its investment process as outlined in more detail in section "Sustainable Investment" of the Prospectus. The investment manager uses a combination of market analysis and analysis of individual bond issuers to identify those bonds that appear more creditworthy than their ratings indicate. The investment manager pursues a flexible asset allocation strategy. The Sub-Fund seeks to achieve

#### **Returns (Source: Fund Admin)**

### Bid to Bid performance evolution (rebased to 100) from 31/12/2014 to 31/05/2024



A: The Sub-Fund was created to absorb AMUNDI FUNDS II PIONEER U.S. DOLLAR AGGREGATE BOND. Performance is based on that of the absorbed Sub-Fund, which pursued the same investment policy managed by the same investment management team and adopted a similar fee structure. Absorbed Sub-Fund inception: 2013.

B: Performance of the Sub-Fund since the date of its launch

#### Bid to Bid returns\*

	YTD	1 month	3 months	1 year	3 years	5 years	10 years	Since
Depuis le	29/12/2023	30/04/2024	29/02/2024	31/05/2023	31/05/2021	31/05/2019	31/05/2014	21/11/2013
Portfolio	-2.53%	1.60%	-0.51%	-0.87%	-13.30%	-5.49%	5.25%	9.48%
Benchmark	-2.38%	1.53%	-0.41%	-0.55%	-11.44%	-3.87%	9.88%	13.69%
Spread	-0.15%	0.06%	-0.09%	-0.32%	-1.86%	-1.62%	-4.63%	-4.21%

The following information is additional to, and should be read only in conjunction with, the performance data presented above.

#### Calendar year performance \* (Source: Fund Admin)

	2023	2022	2021	2020	2019	2018	2017	2016	2015	2014
Portfolio	3.52%	-14.62%	-0.69%	7.12%	7.51%	-2.03%	3.28%	4.17%	0.27%	5.14%
Benchmark	3.78%	-13.32%	-1.45%	7.35%	8.15%	-0.69%	3.20%	2.83%	1.69%	6.03%
Spread	-0.26%	-1.30%	0.77%	-0.23%	-0.64%	-1.34%	0.08%	1.35%	-1.42%	-0.89%

<sup>\*</sup> Source: Fund Admin. The above results pertain to full 12-month period per calendar year. All performances are calculated net income reinvested and net of all charges taken by the Sub-Fund and expressed with the round-off superior. The value of investments may vary upwards or downwards according to market conditions.

#### **Key Information (Source: Amundi)**

Net Asset Value (NAV): 54.74 ( SGD )
NAV and AUM as of: 31/05/2024
Assets Under Management (AUM):
2,369.01 ( million SGD )

ISIN code : LU1883849512
Bloomberg code : APUA2SH LX

Benchmark:

Article 8

100% BLOOMBERG US AGGREGATE HEDGED

Share-class inception date: 07/06/2019

Risk Indicator (Source : Fund Admin)



Lower Ris

Higher Hisk 🖊

The risk indicator assumes you keep the product for 3 years.

The summary risk indicator is a guide to the level of risk of this product compared to other products. It shows how likely it is that the product will lose money because of movement in the markets or because we are not able to pay you.

We have classified this product as 3 out of 7, which is medium-low risk class. This rates the potential losses from future performance at a medium-low level, and poor market conditions are unlikely impact our capacity to pay you. Additional risks: Market liquidity risk could amplify the variation of product performances. This product does not include any protection from future market performance so you could lose some or all of your investment. Beside the risks included in the risk indicator, other risks may affect the Sub-Fund's performance. Please refer to the Amundi Funds prospectus.





#### **BOND**



Kenneth J. Taubes Executive Vice-President, Portfolio



**Bradley Komenda** Director of Investment Grade



Timothy D. Rowe Managing Director



**Portfolio Volatility** 

**Benchmark volatility** 

**Portfolio Information** 

**Portfolio Sharpe Ratio** 

Beta

Risk analysis (rolling) (Source: Fund Admin)

Jonathan Scott Deputy Director of Multi-Sector Fixed

3

-0.38 -0.64 -0.12

-0.64 -1.11 -0.41

0.98

1 year

**Ex-post Tracking Error** 0.96% 1.10% 2.75% 2.31%

1.08

10

-0.21

-0.11

0.94

years years years 6.86% 6.24% 6.60% 4.87%

1.05

6.32% 6.24% 5.77% 4.62%

Sub-Fund	Statistics	(Source: E	3loomberg

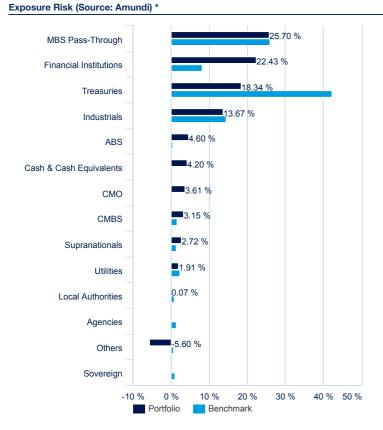
(		51		
	Portfolio	Benchmark		
Duration <sup>1</sup>	6.96	6.15		
DTS <sup>2</sup>	5.1	3.74		
Spread <sup>3</sup>	64.22	37.17		
Average Life	8.35	8.41		
Yield to Maturity	5.53	5.11		
Current yield **	4.71	3.66		
Yield to worst	5.46	5.1		
Average Coupon	4.08	3.27		
<sup>1</sup> Effective Duration (Years)				

#### Fund statistics (Source: Amundi)

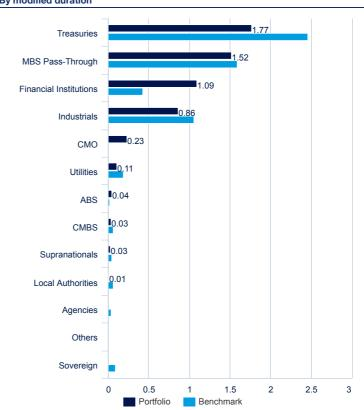
	Portfolio	Benchmark	
Average Rating <sup>4</sup>	AA-	AA-	
Number of Holdings	995	19,413	
4 Marillan Dathan antautatant		Commission of the commission o	

Median Rating calculated of these agencies: Fitch, Moody's, Standard & Poor's, KBRA and DBRS Morningstar.

#### Portfolio breakdown by issuer (Source: Amundi)



# By modified duration \*



<sup>\*</sup> Futures excluded \* Futures excluded



<sup>&</sup>lt;sup>2</sup> Duration Times Spread

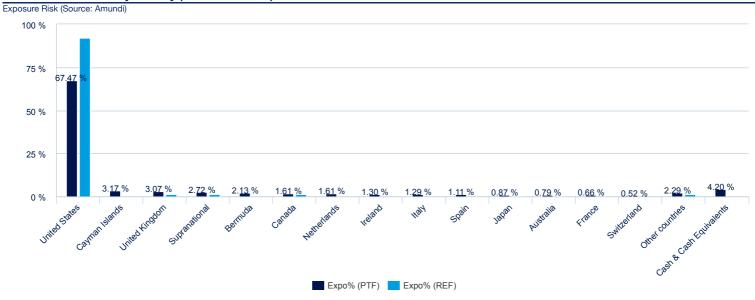
<sup>&</sup>lt;sup>3</sup> Option Adjusted Spread

The weighted average exposure of coupon rate to current market price of all of the portfolio's fixed income securities.



BOND

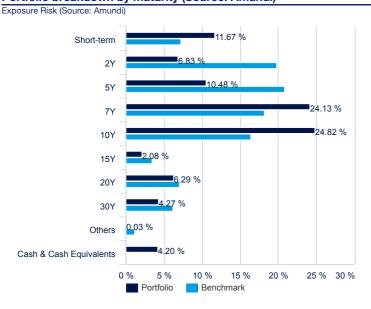
### Portfolio breakdown by country (Source: Amundi) \*

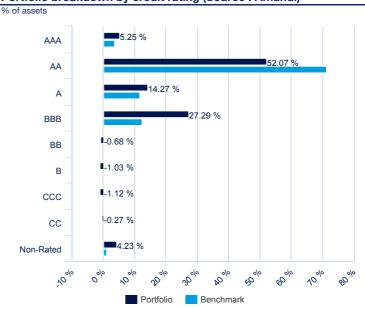


\* Futures excluded

Portfolio breakdown by maturity (Source: Amundi) \*

Portfolio breakdown by credit rating (Source : Amundi) \*





<sup>\*</sup> Futures excluded

Maturity shall be understood as probable expiry of the credit risk as reflected by the\* Median Rating calculated of these agencies: Fitch, Moody's, Standard & Poor's, market

KBRA and DBRS Morningstar.





# BOND

# Breakdown by Issuer Type (Source: Amundi)

	% asset	% of assets (Index)	
Main overweights	-	-	
Financial Institutions	23.15%	8.16%	
ABS	4.60%	0.43%	
CMO	3.61%	-	
CMBS	3.15%	1.58%	
Supranationals	2.72%	1.37%	
Main underweights	-	-	
Treasuries	30.53%	42.25%	
Agencies	0.00%	1.26%	
Sovereign	-	1.00%	
Local Authorities	0.07%	0.75%	
Industrials	13.67%	14.35%	

# **Top 10 Holdings (Source: Amundi)**

	Countries	Portfolio	Benchmark
US TSY 3.125% 05/48	USA	6.81%	0.11%
US TSY 4.375% 11/28	USA	3.41%	0.20%
US TSY 4.625% 09/30	USA	3.28%	0.14%
FN MA4624	USA	2.73%	-
IBRD 0.75% 03/25	SUPRANATIONAL	2.55%	-
FNCL 2.5 6/24	USA	2.02%	-
US TSY 4.375% 08/43	USA	1.97%	0.15%
FNCL 2 6/24	USA	1.10%	-
FNCL 3.5 6/24	USA	0.90%	-
RABOBK 3.75% 21/07/26 USD	NETHERLANDS	0.84%	0.01%





# BOND

# Information (Source: Amundi)

Fund structure	SICAV Luxembourg		
Management Company	Amundi Luxembourg SA		
Investment manager	Amundi Asset Management US, Inc.		
Custodian	CACEIS Bank, Luxembourg Branch		
Sub-fund launch date	07/06/2019		
Share-class inception date	07/06/2019		
Sub-fund reference currency	EUR		
Share-class reference currency	SGD		
Type of shares	Accumulation		
ISIN code	LU1883849512		
Bloomberg code	APUA2SH LX		
Minimum first subscription / subsequent	1 thousandth(s) of (a) share(s) / 1 thousandth(s) of (a) share(s)		
Frequency of NAV calculation	Daily		
Dealing times	Orders received each day D day before 14:00 CET		
Maximum front-end load	4.50%		
Performance fees	No		
Exit charge (maximum)	0.00%		
Management fees and other administrative or operating costs	1.33%		
Transaction costs	0.09%		
Conversion charge	1.00 %		
Minimum recommended investment period	3 years		
Benchmark index performance record	30/09/2011 : 100.00% BLOOMBERG US AGGREGATE HEDGED		







This material is solely for the attention of institutional, professional, qualified or sophisticated investors and distributors. It is not to be distributed to the general public, private customers or retail investors in any jurisdiction whatsoever nor to "US Persons". Moreover, any such investor should be, in the European Union, a "Professional" investor as defined in Directive 2004/39/EC dated 21 April 2004 on Markets In Financial Instruments ("MiFID") or as the case may be in each local regulations and, as far as the offering in Switzerland is concerned, a "Qualified Investor" within the meaning of the provisions of the Swiss Collective Investment Schemes Act of 23 June 2006 (CISA), and its implementing Ordinance of 22 November 2006 (CISO) and the FINMA's 2013/9 on distribution within the meaning of the legislation on Collective Investment. In no event may this material be distributed in the European Union to non "Professional" investors as defined in the MIFID or in each local regulation, or in Switzerland to investors who do not comply with the definition of "qualified investors" as defined in the applicable legislation and regulation.



#### Important and Legal Information

This document contains information about AMUNDI FUNDS US BOND (the "Fund"), a sub-fund of Amundi Funds, an undertaking for collective investment in transferable securities existing under Part I of the Luxembourg law of 17 December 2010, organised as a société d'investissement à capital variable and registered with the Luxembourg Trade and Companies Register under number B 68.806 and having its registered office at 5, allee Scheffer, L-2520 Luxembourg. The management company of the Fund is Amundi Luxembourg S.A., 5, allée Scheffer, L-2520 Luxembourg (Amundi Luxembourg S.A. and/or its affiliated companies, including without limitation Amundi Singapore Limited, being hereinafter referred to individually or jointly as "Amundi").

This document is not intended for and should not be provided to the retail public in Singapore. Distribution of the Fund occurs through Amundi Singapore Limited (Registration No. 198900774E), 80 Raffles Place, UOB Plaza 1, #23-01, Singapore 048624 and/or the Fund's authorised distributors. Amundi Singapore Limited is regulated by the Monetary Authority of Singapore ("MAS").

This document shall be construed as part of the information memorandum for the Fund (the "Singapore Information Memorandum"), which shall be deemed to include and incorporate the prospectus/offering memorandum of the Fund (the "Prospectus/Memorandum"), any supplement to the Prospectus/Memorandum relating to the Fund, this document and any other document, correspondence, communication or material sent or provided to eligible participants in relation to the Fund from time to time. Accordingly, this document must not be relied upon or construed on its own without reference to and as part of the Singapore Information Memorandum. Investors should read the Singapore Information Memorandum before deciding to invest in the Fund.

The Fund is notified as a restricted scheme under Section 305 of the Securities and Futures Act, Cap. 289 of Singapore ("SFA") and the Sixth Schedule to the Securities and Futures (Offers of Investments) (Collective Investment Schemes) Regulations 2005. The shares / units offered under the Fund as set out in the Singapore Information Memorandum are not authorised or recognised by the MAS and are not allowed to be offered to the retail public.

Accordingly, this document and the materials contained within, may not be circulated or distributed, nor may the relevant shares / units be offered or sold, or be made the subject of an invitation for subscription or purchase, whether directly or indirectly, to persons in Singapore other than (i) to an institutional investor under Section 304 of the SFA, (ii) to a relevant person pursuant to Section 305(1), or any person pursuant to Section 305(2), and in accordance with the conditions specified in Section 305 of the SFA, or (iii) otherwise pursuant to, and in accordance with the conditions of, any other applicable provision of the SFA.

This document is for information purposes only, is not a recommendation, financial analysis or advice, and does not constitute a solicitation, invitation or offer to purchase or sell the Fund in any jurisdiction where such offer, solicitation or invitation would be unlawful. This information is not for distribution and does not constitute an offer to sell or the solicitation of any offer to buy any securities or services in the United States or in any of its territories or possessions subject to its jurisdiction to or for the benefit of any U.S. Person (as this term is defined in SEC Regulation S under the U.S. Securities Act of 1933 and in the Singapore Information Memorandum of the Fund). The Fund is not registered in the United States under the Investment Company Act of 1940 and shares / units of the Fund are not registered in the United States under the Securities Act of 1933. Accordingly, this document is for distribution or to be used solely in jurisdictions where it is permitted and to persons who may receive it without breaching applicable legal or regulatory requirements, or that would require the registration of Amundi or its affiliates in these countries.

By accepting receipt of this document and any other document or material issued in connection with the offer or sale of the shares / units, a person (within the meaning of Singapore law) in Singapore represents or warrants that person is entitled to receive such document in accordance with the restrictions set forth above and agrees to be bound by the limitations contained herein.

Past performance and any forecasts made are not indicative of future performance of the Fund. Please note that distribution/dividends (if applicable) are not guaranteed unless otherwise stated in the dividend policy for the relevant share class / class contained in the Singapore Information Memorandum. Any opinion or view presented is subject to change without notice. The information on this document is intended for general circulation without taking into account the specific investment objectives, financial situation or particular needs of any particular investor. An investor may wish to seek advice from a financial adviser regarding the suitability of the Fund, taking into account the specific investment objectives, financial situation or particular needs of any person in receipt of the recommendation, before making a commitment to purchase shares / units in the Fund.

Where applicable and contemplated in the Singapore Information Memorandum, the Fund may invest in financial derivatives as part of its strategy, and a material portion of the returns may be generated from financial derivative strategies. In such scenarios, the Fund will be subject to risks associated with such investments as further detailed in the Singapore Information Memorandum. Additional risk factors are described in the Singapore Information Memorandum. Investments in the Fund are subject to investment risks, including the possible loss of the principal amount invested. Such activities may not be suitable for everyone. Value of the shares / units in the Fund and the income accruing to the shares / units, if any, may fall or rise. Any forecast, projection or target is indicative only and is not guaranteed in any way. Such information is solely indicative and may be subject to modification from time to time. References to specific securities are presented to illustrate the application of our investment philosophy only and are not to be considered recommendation by Amundi.

It is the responsibility of investors to read the legal documents in force in particular the current Singapore Information Memorandum of the Fund. Subscriptions in the Fund will only be accepted on the basis of their latest information memorandum available in English. A summary of information about investors' rights and collective redress mechanisms can be found in English on the regulatory page at https://about.amundi.com/Metanav-Footer/Footer/Quick-Links/Legal-documentation.

Information on sustainability-related aspects (if applicable) can be found at https://about.amundi.com/Metanav-Footer/Footer/Quick-Links/Legal-documentation.

The information contained in this document is as at the date of publication of this document except where otherwise stated. The information contained in this document has been obtained from sources believed to be reliable but has not been independently verified, although Amundi and its affiliated companies believe it to be fair and not misleading. Total percentage may not add to 100% due to rounding. Amundi does not accept any liability whatsoever whether direct or indirect that may arise from the use of information contained in this document. Amundi and its associates, directors, connected parties and/or employees may from time to time have interests and or underwriting commitments in the investments mentioned in this document. Amundi does not guarantee that all risks associated to the transactions mentioned herein have been identified, nor does it provide advice as to whether you should enter into any such transaction. Amundi does not make any representation as to the merits, suitability, expected success, or profitability of any such transaction mentioned herein.

Pursuant to the new Guidelines on marketing communications under Regulation (EU) 2019/1156 of 20 June 2019 on cross-border distribution of funds issued by the European Securities and Markets Authority (ESMA), performance returns which are less than 12 months will not be reported for European domiciled funds.

This document and the Singapore Information Memorandum is not a prospectus as defined in the SFA and, accordingly, statutory liability under the SFA in relation to the content of prospectuses does not apply, and the offeree / an investor should consider carefully whether the investment is suitable for him. The MAS assumes no responsibility for the contents of this document.

#### This document has not been reviewed by the MAS.

The information contained shall not be copied, reproduced, modified, translated or distributed without the prior written approval of Amundi.