

Trust must be earned

Primary Market Views €

June 2025



Authors



Sandrine ROUGERON Global Head of Corporate and Corporate Pension Funds Clients



Valentine AINOUZ CFA - Head of Global Fixed Income Strategy, Amundi Investment Institute

In a nutshell

The global picture for the second half of 2025 remains positive for credit markets. The positive stance is explained by resilient economic activity and central bank rate cuts. Risky assets are also receiving support from reduced fears regarding tariffs, alongside robust economic indicators. However, downside risks to growth remain due to high real yields in the United States and rising geopolitical tensions from the ongoing conflict between Israel and Iran, which could influence market stability in the future. The implications for markets will depend on whether the Iranian regime will use oil as a weapon, and whether it will seek to close the Strait of Hormuz, through which more than 20% of the world's oil passes every day.

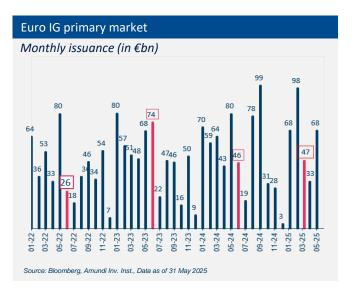
Corporate fundamentals remain robust despite a lower growth backdrop. Indeed, companies have adopted cautious balance sheet management following the COVID-19 pandemic. Moving forward, potential growth impacts could arise from heightened tariffs and overall economic uncertainties. The strong activity on the primary market has allowed companies to easily anticipate their next refinancing needs. The weakness in primary market activity in April following the "Liberation Day" announcements was short-lived.

In this context, default rates should remain contained. The global high-yield default rate decreased to 4.1% in April from 4.5% in March, with European defaults at 2.1% and US defaults down to 5.4%. Current defaults are primarily concentrated in lower-rated high-yield bonds and small to medium enterprises. Moody's assesses a potential decline in global high-yield default rates but cautions that unforeseen shocks could reverse this trend. The outlook for European high-yield rates appears modest, with expectations for a slight increase to around 3%, influenced by a better monetary policy mix and tariff risk management.

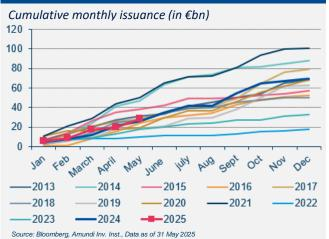
Demand for credit products remains strong as investors want to benefit from the level of yield. Demand flows experienced a substantial recovery in May following outflows in April, with a strong performance recorded across both the investment-grade and high-yield sectors in the US and Europe.

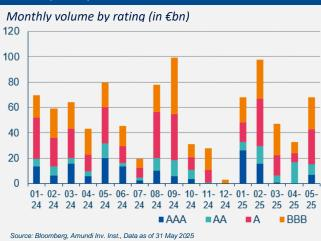
Yields remain anchored at attractive levels. Attractive yield environments are noted for both investment-grade (EU IG: 3.1%) and high-yield bonds (EU HY: 5.4%). However, spreads have almost fully retraced "Liberation Day" widening. Current valuations reflect a fair level for European investment-grade bonds and a bit more expensive for High yield versus historical standards.

Primary market Investment Grade



Euro HY primary market

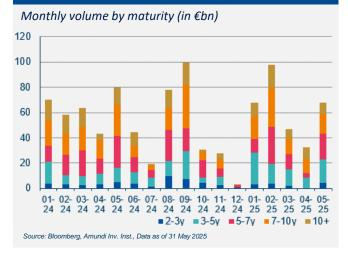




Euro IG primary market

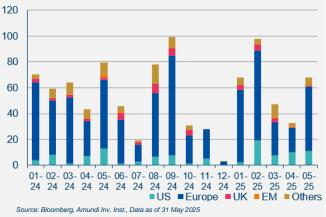
Euro IG primary market Cumulative flows (in €bn) 700 600 500 400 300 200 100 0 March April Jan Feb June IUN AUS Sept OCL 404 May Dec 2013 2014 -2015 2016 2017 2018 2019 2020 2021 2022 2023 -2024 -2025 Source: Bloomberg, Amundi Inv. Inst., Data as of 31 May 2025

Euro IG primary market



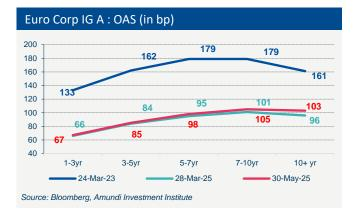
Euro IG primary market



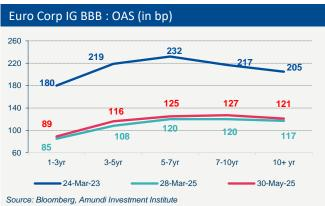


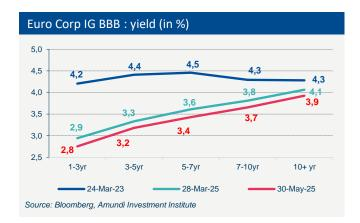
For Professional Clients Only

Market data



Euro Corp IG A : yield (in %) 4,5 3,9 3,9 3,9 4,0 3.8 3,7 3,9 3.6 3,3 3.8 3,5 3.0 3.4 3.0 3,1 2.8 2.5 2,5 2.0 1-3yr 3-5yr 5-7yr 7-10yr 10+ yr 24-Mar-23 28-Mar-25 30-May-25 Source: Bloomberg, Amundi Investment Institute





IMPORTANT INFORMATION

Unless otherwise stated, all information contained in this document is from Amundi Asset Management S.A.S. and is as of June 2025. Diversification does not guarantee a profit or protect against a loss. The views expressed regarding market and economic trends are those of the author and not necessarily Amundi Asset Management S.A.S. and are subject to change at any time based on market and other conditions, and there can be no assurance that countries, markets or sectors will perform as expected. These views should not be relied upon as investment advice, a security recommendation, or as an indication of trading for any Amundi product. This material does not constitute an offer or solicitation to buy or sell any security, fund units or services. Investment involves risks, including market, political, liquidity and currency risks. Past performance is not a guarantee or indicative of future results.

Date of first use: June 2025

Doc ID: 4606751

Amundi Asset Management - Amundi AM, French "société par actions simplifiée". SAS with share capital of Euro 1 143 615 555. Siren: 437 574 452 RCS Paris. Siret: 43757445200029. Code APE: 6630 Z. VAT Identification No.: FR58437574452 Portfolio Management Company approved by the AMF under number GP 04000036.



